

BASE





Solid side panel



Perforated side panel



Side panel with brush opening



Corner with fixing elements for SZB IT and DSR IT cabinets



Corner with fixing elements for Z-SERVER cabinet

Plinth

Plinth consists of corners and side panels.

Each part shall be ordered separately.

For cabinets: **Z-SERVER**, **SZB IT**, **DSR IT**.

Possibility of connecting the plinths in rows or stacked.

Plinth side panels

There are three types of plinth side panels available. Side panels can be removed even when the cabinet is loaded with equipment.

Material

Sheet steel powder painted in light grey (RAL 7035) or black (RAL 9005).

Scope of delivery

Panel with fixing elements.

	Length	Length of	Catalogue number		
Product name	of side panel [mm]	plinth's side [mm]	RAL 7035	RAL 9005	
	400	600	WZ-6935-46-05-011	WZ-6935-46-05-161	
Solid	600	800	WZ-6935-46-03-011	WZ-6935-46-03-161	
side panel	800	1000	WZ-6935-46-02-011	WZ-6935-46-02-161	
	1000	1200	WZ-6935-46-01-011	WZ-6935-46-01-161	
	400	600	WZ-6935-92-05-011	WZ-6935-92-05-161	
Perforated	600	800	WZ-6935-92-03-011	WZ-6935-92-03-161	
side panel	800	1000	WZ-6935-92-02-011	WZ-6935-92-02-161	
	1000	1200	WZ-6935-92-01-011	WZ-6935-92-01-161	
	400	600	WZ-6935-94-05-011	WZ-6935-94-05-161	
Side panel	600	800	WZ-6935-94-03-011	WZ-6935-94-03-161	
with brush opening	800	1000	WZ-6935-94-02-011	WZ-6935-94-02-161	
opening	1000	1200	WZ-6935-94-01-011	WZ-6935-94-01-161	

Package: 1 pc

Plinth corners

Corners are equipped with removable plates that ease the access to assembling and levelling elements.

Corners can be equipped with levelling set or vibro-shock absorbers.

Material

Body: sheet steel powder painted

in light grey (RAL 7035) or black (RAL 9005).

Covers: black plastic.

Scope of delivery

Set of 4 corners include fixing accessories for SZB IT, DSR IT and Z-SERVER cabinets.

Product	Height	Catalogue number	
name	[mm]	RAL 7035	RAL 9005
Set of 4 plinth corners	100	WZ-6935-74-00-011	WZ-6935-74-00-161

Package: 1 set

DATA COMMUNICATION SOLUTIONS
Accessories for cabinets and open racks



BASE

Vibro-shock absorbers

Vibro-shoch absorbers reduce the transmission of possible vibrations between the floor and the cabinet (e.g. in industrial buildings). Plinth with vibro-shock absorbers should be fixed into the room's floor.

Material

10 mm thick rubber.

Scope of delivery

Set of 4 vibro-shock absorbers.

Package	Catalogue number
1 set	WZ-M1Z-00-0048-000-4



Vibro-shock absorber



Plinth corner with vibro-shock absorber

Sets for plinth levelling

Plinth corners can be equipped with additional levelling bolts, that enable stable setting of the cabinet on uneven floor.

Adjustment range: 0-10 mm

Product name	Package	Catalogue number
Set of 4 plinth levelling bolts for SZB IT or DSR IT cabinet	1 set	WZ-6935-Z1-02-000
Set of 4 plinth levelling bolts for Z-SERVER cabinet	1 set	WZ-6935-Z1-01-000







Plinth corner equipped with levelling bolt for SZB IT or DSR IT cabinet

In order to fasten the levelling bolt in the corner and join the corner with the cabinet, 2 pcs. of M8 bolts with washers are used (delivered with the plinth corner).



Plinth corner equipped with levelling bolt for Z-SERVER cabinet

Top part of levelling bolt is used for join the corner with the cabinet.

Set of elements for connecting plinths

Plinths can be joined in row or stacked.

Joining in rows

In order to join two plinths, one connecting set is needed.

Stacking


In order to stack two plinths, two connecting sets are

Maximum allowed height: 4 plinths x 100 mm

Product description	Package	Catalogue number
4 bolts M10x20 4 washers 10,5 4 flange nuts M10	1 set	WZ-6935-Z1-03-000



Set of elements for connecting plinths





BASE



Levelling feet for cabinets and racks

Levelling feet

Levelling feet for cabinets and racks. Thread: M12x38 Ways of adjustment:

- with 19 mm open ended spanner,
- with 5 mm wrench spanner (imbus).

Material

Adjustable screw – zinc-coated steel. Base - plastic.

Scope of delivery

Adjustable feet with lock nuts

- set of 4 pcs.

Package	Catalogue number
1 set = 4 pcs	WZ-5571-42-00-000



Locking castor 150



Non-locking castor 150

Castors 150

For cabinets **SZB IT**, as well as for open racks **SRD** and **SRX**. One cabinet or open rack requires 2 locking and 2 non-locking castors.

Maximum load capacity of 4 castors: 400 kg*

Scope of delivery

Set of 2 castors (locking or non-locking type) with screws and washers for fixing into the cabinet or rack.

Product name	Package	Catalogue number
Locking castor 150	1 set = 2 pcs	WZ-SB72-00-01-000-2
Non-locking castor 150	1 set = 2 pcs	WZ-SB72-00-02-000-2

^{*} Applicable to castors only. Loading capacity of the cabinet (or open rack) is specified in the description.



BASE

Castors 300

For cabinets: SZB IT, DSR IT, SZE2 PC.

One cabinet requires 2 locking, 2 non-locking castors and 2 strengthening bars. One bar with locking castors is fixed at the cabinet's front, and the other bar with non-locking castors at the rear.

Maximum load capacity of 4 castors: 600 kg*

Surface finishing

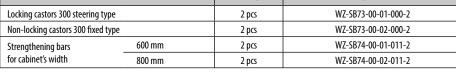
Strengthening bar for castors powder painted in light grey (RAL 7035).


Scope of delivery

These are available in sets:

- 2 castors (locking or non-locking type) with screws and washers for fixing into the strengthening bar,
- 2 strengthening bars for castors with screws and washers for fixing into the bottom plate of the cabinet.

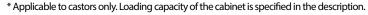
Product name		Package	Catalogue number
Locking castors 300 steering ty	ype	2 pcs	WZ-SB73-00-01-000-2
Non-locking castors 300 fixed	type	2 pcs	WZ-SB73-00-02-000-2
Strengthening bars	600 mm	2 pcs	WZ-SB74-00-01-011-2
for cabinet's width	800 mm	2 pcs	WZ-SB74-00-02-011-2





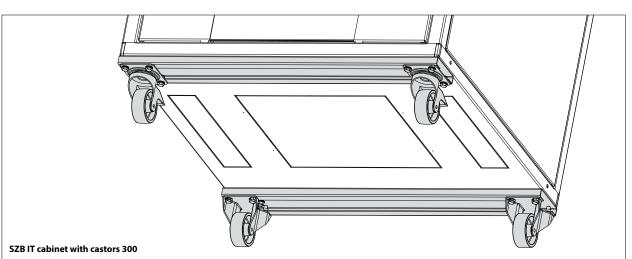
Non-locking castor 300 fixed type

Locking castor 300 steering type





Strengthening bar for castors 300



Accessories for cabinets and open racks	BASE
DATA COMMUNICATION SOLUTIONS	