

ACCESSORIES FOR SZE2 CABINETS

CABINET'S BASE

Welded plinth

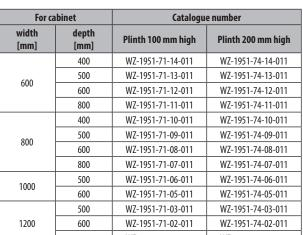
Indicated for heavy duty cabinets. Provide to transport cabinets with forklift truck without using transport pallet.

Sheet steel powder paint, light grey RAL 7035.

Scope of delivery

Plinth with mounting accessories for fastening plinth to the cabinet.

For ca	binet	Catalogu	e number
width [mm]	depth [mm]	Plinth 100 mm high	Plinth 200 mm high
	400	WZ-1951-71-14-011	WZ-1951-74-14-011
600	500	WZ-1951-71-13-011	WZ-1951-74-13-011
600	600	WZ-1951-71-12-011	WZ-1951-74-12-011
	800	WZ-1951-71-11-011	WZ-1951-74-11-011
	400	WZ-1951-71-10-011	WZ-1951-74-10-011
800	500	WZ-1951-71-09-011	WZ-1951-74-09-011
800	600	WZ-1951-71-08-011	WZ-1951-74-08-011
	800	WZ-1951-71-07-011	WZ-1951-74-07-011
1000	500	WZ-1951-71-06-011	WZ-1951-74-06-011
1000	600	WZ-1951-71-05-011	WZ-1951-74-05-011
	500	WZ-1951-71-03-011	WZ-1951-74-03-011
1200	600	WZ-1951-71-02-011	WZ-1951-74-02-011
	800	WZ-1951-71-01-011	WZ-1951-74-01-011





Package: 1 pc.

Castors set

Designed for SZE2 and SZE2 PC cabinets 600, 800 and 1000 mm wide. Consists of castors type 300 and strengthening bars mounted at the front and rear of the cabinet.

Maximum load capacity: 600 kg Height: 135,5 mm

Strengthening bar - sheet steel powder paint, light grey RAL 7035. Castors - plastic, galvanised sheet steel.


Ordering method

Castors set unit consists of parts to be ordered separately: swivel castors with brake, fixed castors without brake, strenghtening bars.

The scope of delivery includes fixing elements.

Part name		Package	Catalogue number
Swivel castors type 300 v	vith brake	2 pcs	WZ-SB73-00-01-000-2
Fixed castors type 300 w	ithout brake	2 pcs	WZ-SB73-00-02-000-2
	600 mm	2 szt.	WZ-SB74-00-01-011-2
Strengthening bars for cabinet's width:	800 mm	2 szt.	WZ-SB74-00-02-011-2
ioi cabinet s width.	1000 mm	2 szt.	WZ-SB74-00-03-011-2





CABINET'S BASE	Accessories for SZE2 cabinets
	INDUSTRIAL ENCLOSURES



ACCESSORIES FOR SZE2 CABINETS

CABINET'S BASE



Modular plinth

Plinth consists of corners and removable side panels. Total weight of the cabinet is carried by plinth corners. It is possible to use the area under the cabinet by unscrewing the side panels. Plinth can be mounted to the base by optionally using rubber vibro-shock absorbers.

Ordering method

The plinth shall be ordered from the following components: plinth corners and plinth side panels depending on the width and depth of the cabinet.



Plinth corners

Corners are equipped with removable plates that ease the access to assembling and levelling elements. Corners can be equipped with levelling set or vibro-shock absorbers.

Body: sheet steel powder painted in light grey (RAL 7035). Covers: black plastic.

Scope of delivery

Set of 4 corners include fixing accessories.

Height [mm]	Package	Catalogue number
100	4 pcs	WZ-6935-74-00-011

Plinth levelling bolt for SZE2 cabinet



Plinth corner equipped with levelling bolt

In order to fasten the levelling bolt in the corner and join the corner with the cabinet, 2 pcs. of M8 bolts with washers are used (delivered with the plinth corner).

Set for plinth levelling

Plinth corners can be equipped with additional levelling bolts, that enable stable setting of the cabinet on uneven

Adjustment range: 0-10 mm

Material

Galvanised steel

Product name	Package	Catalogue number
Set of 4 plinth levelling bolts for SZE2 cabinet	1 set	WZ-6935-Z1-02-000



Vibro-shock absorber



Plinth corner with vibro-shock absorber

Vibro-shock absorbers

Vibro-shoch absorbers reduce the transmission of possible vibrations between the floor and the cabinet (e.g. in industrial buildings). Plinth with vibro-shock absorbers should be fixed into the room's floor.

10 mm thick rubber.

Scope of delivery

Set of 4 vibro-shock absorbers.

Package	Catalogue number	
1 set	WZ-M1Z-00-0048-000-4	

032 ZPAS	1	Accessories for C7E3 cabine
U32 ZPA3		Accessories for SZE2 cabine



ACCESSORIES FOR SZE2 CABINETS

CABINET'S BASE

Plinth side panels

There are three types of plinth side panels available. Side panels can be removed even when the cabinet is loaded with equipment.

Materia

Sheet steel powder painted in light grey (RAL 7035).

Scope of delivery

Panel with fixing elements.

Product name	Use	Length of side panel [mm]	Length of plinth's side [mm]	Catalogue number
		400	600	WZ-6935-46-05-011
	plinth's front	600	800	WZ-6935-46-03-011
	or rear	800	1000	WZ-6935-46-02-011
Solid	o. rea.	1000	1200	WZ-6935-46-01-011
side panel		150	350	WZ-6935-46-10-011
	plinth's	250	450	WZ-6935-46-08-011
	sides	350	550	WZ-6935-46-06-011
		550	750	WZ-6935-46-04-011
		400	600	WZ-6935-92-05-011
	plinth's front	600	800	WZ-6935-92-03-011
	or rear	800	1000	WZ-6935-92-02-011
Perforated	0.164	1000	1200	WZ-6935-92-01-011
side panel		150	350	WZ-6935-92-10-011
	plinth's sides	250	450	WZ-6935-92-08-011
		350	550	WZ-6935-92-06-011
		550	750	WZ-6935-92-04-011
		400	600	WZ-6935-94-05-011
	plinth's front	600	800	WZ-6935-94-03-011
	or rear	800	1000	WZ-6935-94-02-011
Side panel	J. reui	1000	1200	WZ-6935-94-01-011
with brush opening		150	350	WZ-6935-94-10-011
opening	plinth's	250	450	WZ-6935-94-08-011
	sides	350	550	WZ-6935-94-06-011
		550	750	WZ-6935-94-04-011



Solid side panel



Perforated side panel



Side panel with brush opening

Package: 1 pc.

Set of elements for connecting plinths

Plinths can be joined in row or stacked.

Joining in rows

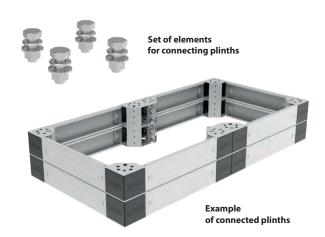
In order to join two plinths, one connecting set is needed.

Stacking

In order to stack two plinths, two connecting sets are needed.

Maximum allowed height: 4 plinths x 100 mm

Product description	Package	Catalogue number
4 bolts M10x20 4 washers 10,5 4 flange nuts M10	1 set	WZ-6935-Z1-03-000



Accessories for SZE2 cabinets	CABINET'S BASE
INDUSTRIAL ENCLOSURES	